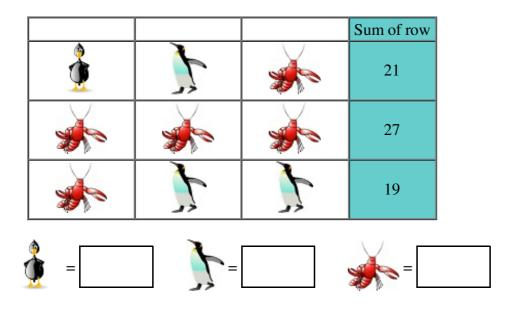
Picture and word equations

Name:	Class:	Date:			
		Mark	/ 10	%	

1) Use the clues to find out what number each picture stands for.

	15 9		
	9		
	10		
👗 - [] 🗼 - []			

2) Use the clues to find out what number each picture stands for.

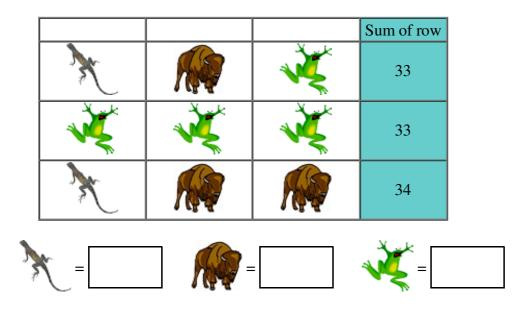


[1]

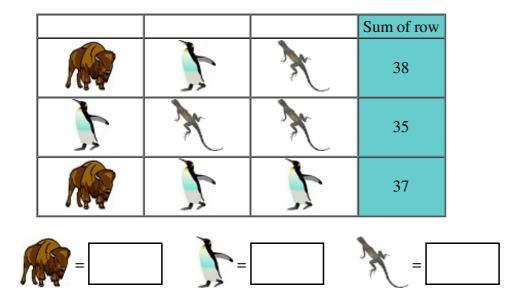
[1]

Copyright Mathster.com 2014. Licensed by Your School with permission to redistribute

3) Use the clues to find out what number each picture stands for.



4) Use the clues to find out what number each picture stands for.



5) I'm thinking of a number. I add 3 to it and get an answer of 21.

What is the number I am thinking of?

6) I'm thinking of a number. I halve it and get an answer of 2.

What is the number I am thinking of?

[1]

[1]

7) I'm thinking of a number. I multiply it by 7, then take away 4 and get an answer of 31.	[1]
What is the number I am thinking of?	
8) I'm thinking of a number. I divide it by 4, then subtract 2 and get an answer of 4.	[1]
What is the number I am thinking of?	
9) I'm thinking of a number. I add 9 and then double the result. The answer is 40.	[1]
What is the number I am thinking of?	
10) I'm thinking of a number. I add 9 and then halve the result. The answer is 7.	[1]
What is the number I am thinking of?	

Solutions for the assessment Picture and word equations

1) 5, 2, 3	2) 7, 5, 9
3) 10, 12, 11	4) 15, 11, 12
5) 18	6) 4
7) 5	8) 24
9) 11	10) 5

Copyright Mathster.com 2014. Licensed by Your School with permission to redistribute